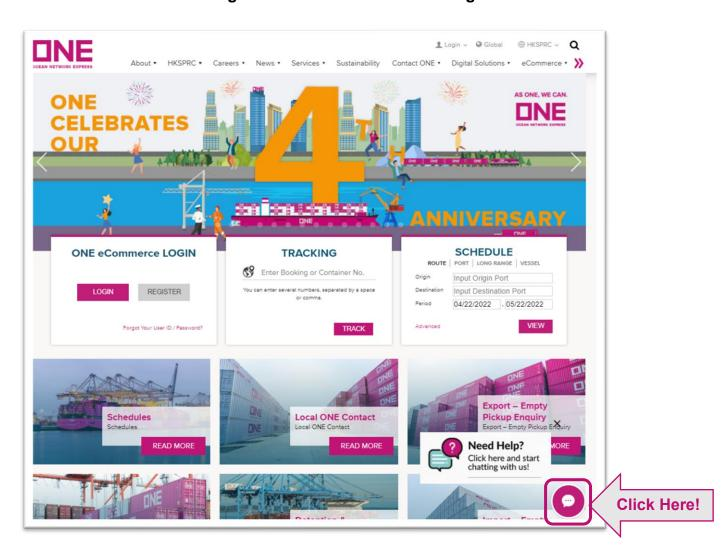


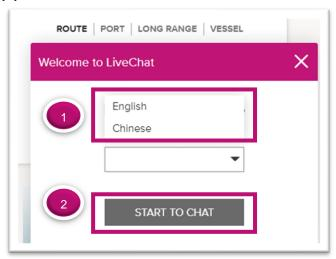
Checking HKSPRC Import Last Free Day / Demurrage and Detention Charge Amount by Chatting with ONE Website

1. Access HKSPRC ONE website by https://hk.one-line.com/?directly=1
Click the icon in the lower right-hand corner to start chatting

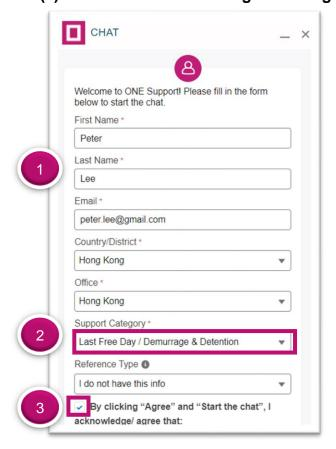




- 2. In the LiveChat box,
 - (1) Select the language in English or Chinese
 - (2) Click "Start to Chat" button

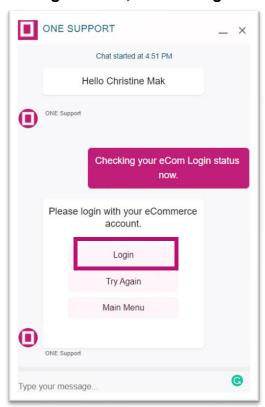


- 3. Fill in the form before starting the chat
 - (1) Fill in Name, Email, Country/District and Office
 - (2) In Support Category, select "Last Free Day / Demurrage & Detention' from the dropdown list
 - (3) Click the checkbox to agree the legal terms of use and start the chat

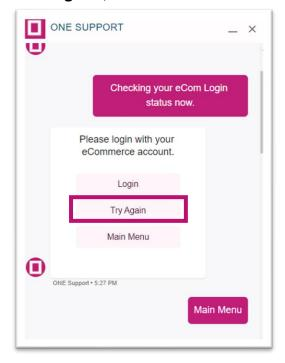




4. Starting the chat, select "Login" to log-in your eCommerce account

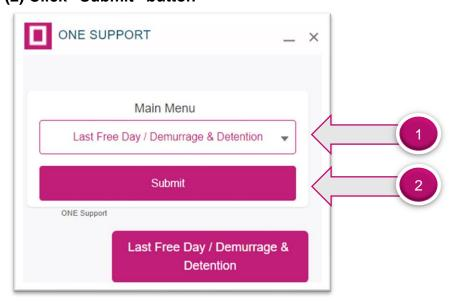


5. After Sign-In, return to the LiveChat box on the Home Page and select "Try Again"

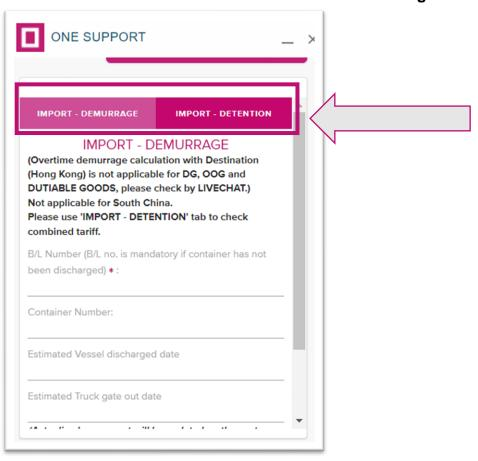




6. (1) Select "Last Free Day / Demurrage & Detention" from the dropdown list (2) Click "Submit" button



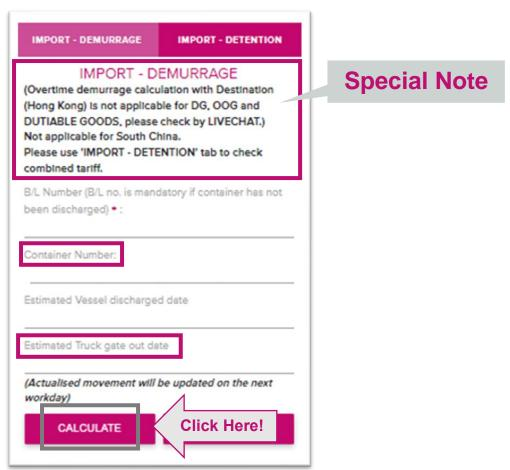
(3) "IMPORT – DEMURRAGE" and "IMPORT DETENTION" tab display as below Select the tab to check the tariff of IMPORT demurrage or detention



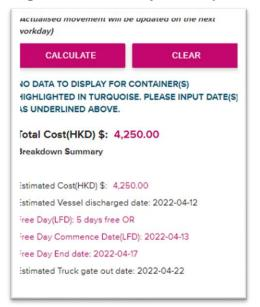


(4) IMPORT – DEMURRAGE Calculator

After reading the special note, input Container Number and Estimated Truck gate out date. Then click 'Calculate' button



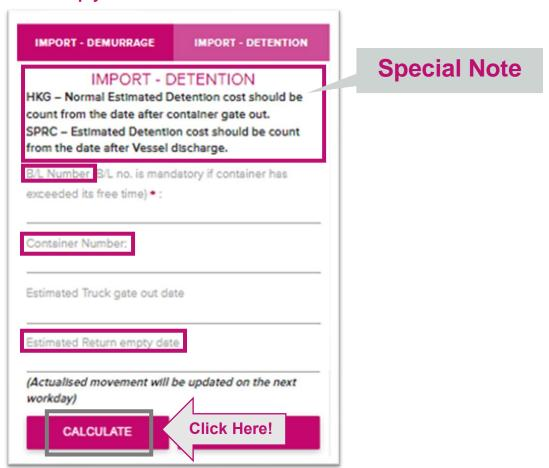
(5) Estimated IMPORT Demurrage cost would be indicated as per your estimated truck gate out date of your shipment





(6) IMPORT DETENTION Calculator

After reading the special note, input BL Number, Container Number and Estimated Return empty date. Then click 'Calculate' button



(7) Estimated IMPORT Detention cost would be indicated as per your estimated return empty date of your shipment

